Minutes of the GILLESPIE COUNTY AIRPORT ADVISORY BOARD Monday, Oct 19, 2020

Zoom Meeting

MEMBERS PRESENT:	STAFF PRESENT:	GUESTS PRESENT:
Mike Roberts	Tony Lombardi, Manager	Lucas Walker
David Smith	Dennis Neffendorf	Gwen Fullbrook
Gary Stehling	Bobby Watson	Ethan Crane
Bob Hickerson		
Judie Mooney, EAA Rep		
Steve Allen		
Tim Lehmberg		
A	Absent	
_		

CALL TO ORDER

The meeting was called to order at 1:32 PM by the Chairman, Mike Roberts

APPROVAL OF MINUTES

Minutes of the regular Sept 21, 2020 meeting were approved.

• Mr. Smith reviewed the email approval of Jacob Grant's LOI. The AAB approved the LOI on Sept 23rd.

AIRPORT MANAGER'S REPORT

- Upcoming Events/Court Actions The AM reviewed the upcoming events for the airport and the recent commissioners court actions.
 - o Events:
 - TX V-tails formation training 6-8 Nov
 - Santa Fly-in, sponsored by Crosswind 19 Dec
 - Court Action The AM reviewed the following 2 items On 9/27, Court approved amendment to PHASE II grant (including CARES ACT Group 1 funds); On 10/12, the court approved the CARES ACT project (installation of the waterline loop and fire hydrant).
- T-hangars occupancy update. The AM stated that we are 100% full...waiting list is at 22

NEW BUSINESS –

- CIP updates:
 - O Phase II update. The AM provided the AAB with an update on the phase II project. The new RFQ was released Oct 5th. The RFQ responses are due Nov 3rd. The Selection board plans to meet Thursday, Nov 5th at 1:30pm. If a selection is determined, the board plans to present the results at Commissioners Court on Monday, Nov 9th. The AM also reviewed options to replace Mike Roberts on the selection board. Judge Stroeher will determine who replaces Mike. Finally, the AM reviewed some of the desired changes to the phase II project (see the attached slides).

- O Planning Study/Action plan The AM reviewed the other CIP project that is scheduled for this fiscal year. The AM gave a summary of why the planning study is needed. The main reason is to update to the airport's master plan. The study should provide a CIP plan for the next 10-15 years. The study should also correct/update some of the required charts for the airport. The AM mentioned that a RFQ will be released soon with the following scope of work:
 - Scope:
 - Next 10 15 year CIP plan
 - Update the Airport Layout Plan/Drawing (ALP/ALD) (Current one is dated 2010/approved 2011)
 - Update the Property Map (Created in 2007, updated 2019)
 - Create a new Hazard Zoning Chart (Current unapproved chart is dated 2007). This chart is part of the airport zoning ordinance.
 - Geospatial airspace evaluation for the approach and departure zone for runway 14/32. This will ensure that the protected airspace is safe.
- Zero-turn The AM presented the board with a quote for a new zero-turn mower. The airport's current mower is about to die, and the AM wants to replace it with a 60in John Deere diesel zero-turn mower. The AM suggested using "Cares Act" funds for the purchase (100% funded by the FAA). The only catch is that the mower needs to be "Made in America". The quote was for \$14,814.03.
 - The board unanimously recommended approval. The AM needs to verify with the John Deere dealer if the mower is made in America.

OLD BUSINESS.

- Airport Zoning Ordinance/JAZB update The AM gave a quick update on the JAZB. The 4 appointed members are currently working out selecting their 5th member.
- Water Line/Fire Hydrant (Cares Act Project) Update The AM notified the AAB that this project was placed on an indefinite hold due to new FAA Cares ACT guidance. According to TXDOT, the FAA will not fund any new development, and this project is considered new development. The FAA will create a new development amendment in the future, but no timeline is available. The AM mentioned that we have 4 years to use our funds, so we can wait out the FAA.

REPORTS

EAA report – Mrs. Mooney stated that there is nothing to report from the EAA group.


Dave Smith reviewed the fuel sales and Tim Lehmberg reviewed the sale tax reports for the City and County. David Smith told the board that the FBO is forecasting selling ~385K gallons of fuel this year. Mr. Smith also mentioned that the FBO should get their repaired AVGAS truck back this month, and they expect to have the north pump repaired in November.

Crosswind Update – Gwen provided an update to her flight/ground school. She stated that they currently have 20 students. She also stated that they are going to start offering scenic ride with her new Stearman aircraft. She also mentioned that they are providing Veteran rides on Nov 7th (11-2). Finally, Gwen stated that she is coordinating a fly-over on Veteran's day (no details provided).

ADJOURNMENT (2:25 pm) and next our next meeting is Nov 16th.

(Note: Topics for November: No Meeting in Dec; Change Jan's meeting date (Jan 18th (MLK day)); Reappointment of Steve Allen & Bob Hickerson; and it is Gary's last board meeting)

Note: all minutes are available on the airport website (http://www.gillespiecounty.org/page/airport%20-%20AAB%20Minutes)





Agenda

- 1. Call to Order
- 2. Approval of Minutes of the Aug 17th meeting
- 3. Airport Manager's Report
- 4. New Business
- 5. Old Business
- 6. EAA report/update/comments
- 7. Comments-FBO, EDC, Board, Crosswind, Visitors
- 8. Adjourn



AAB

- Sept's Minutes Approval vote needed
- Airport Manager's Report
 - Event Update
 - TX V-tails formation training 6-8 Nov
 - Santa Fly-in, sponsored by Crosswind 19 Dec
 - Court Review On 9/27, Court approved amendment to PHASE II grant (including CARES ACT Group 1 funds); On 10/12, the court approved the CARES ACT project (installation of the waterline loop and fire hydrant).
 - T Hangar Occupancy 100% (22)

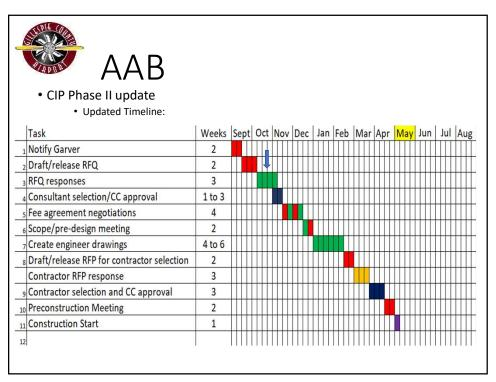
3



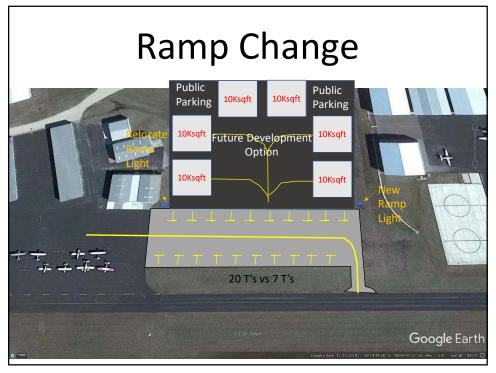
$\mathsf{A}\mathsf{A}\mathsf{B}$

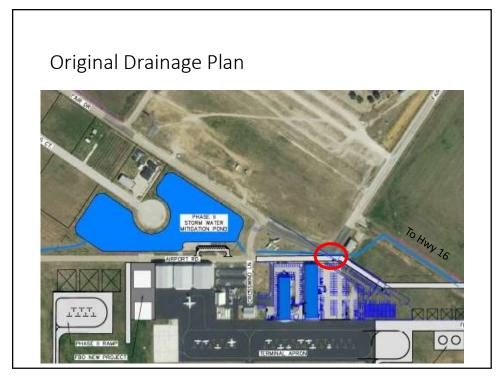
- New Business -
 - CIP
 - Phase II
 - RFQ was released (Oct 5th)
 - Responses are due Tuesday, Nov 3rd by midnight
 - Selection board schedule
 - Selection Board (replacement for Mike Roberts)
 - Judge Stroeher's call
 - • Option 1 – replace with another AAB member (Steve, Bob or Judie)
 - Option 2 replace with a Commissioner
 - Thursday, Nov 5th after lunch
 - Friday, meet for follow-up, if needed
 - Monday, present to CC

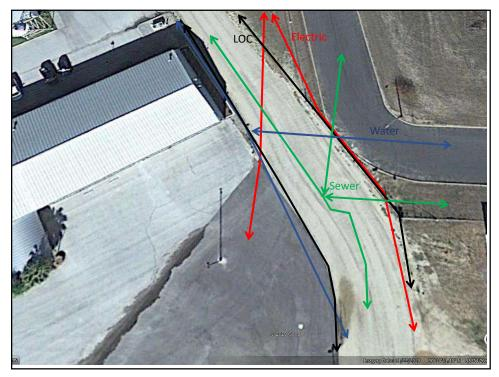
л











Q





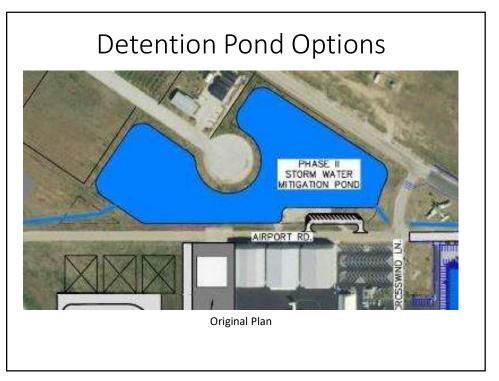


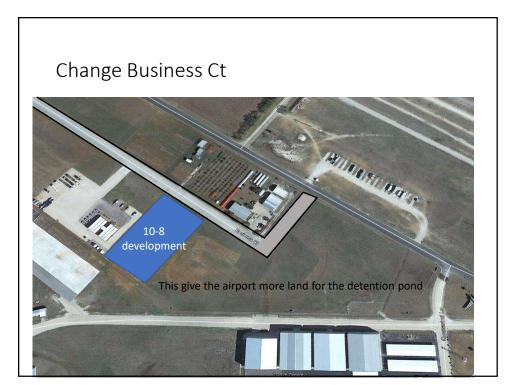


















AAB

- New Business -
 - CIP con't
 - Planning Study/Action plan
 - · RFQ currently in draft
 - Scope:
 - Next 10 15 year CIP plan
 - Update the Airport Layout Plan/Drawing (ALP/ALD) (Current one is dated 2010/approved 2011)
 - Update the Property Map (Created in 2007, updated 2019)
 - Create a new Hazard Zoning Chart (Current unapproved chart is dated 2007). This chart is part of the airport zoning ordinance.
 - Geospatial airspace evaluation for the approach and departure zone for runway 14/32. This will ensure that the protected airspace is safe.
 - Consultant Engineer Selection Board (this is different from Phase II)

21



$\mathsf{A}\mathsf{A}\mathsf{B}$

- New Business -
 - Zero-Turn Mower
 - JOHN DEERE Z994R Diesel
 - 60in
 - Mulch on demand
 - Quote: \$14,814.03
 - Discounted by \$4,424.97
 - CARES ACT Funds (TXDOT approved)



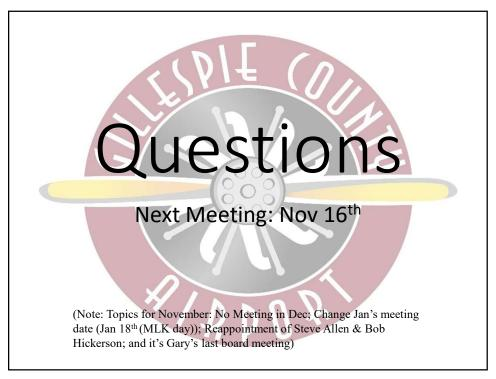


- Old Business Continue
 - Airport Zoning Ordinance/JAZB update
 - Board Members Mayor Gary Neffendorf, Councilman Bobby Watson, Commissioner Donnie Schuch and Judge Mark Stroeher
 - Possible email meeting to pick their 5th member
 - Water Line/Fire Hydrant (Cares Act Project) Update
 - Placed on hold on Oct 13th, due to FAA reneging on policy



AAB

- EAA report/update/comments
- Comments-<u>FBO</u>, <u>EDC</u>, Crosswind, Board, Visitors



el Market Sept 20.xlsx					T82 Fuel N	idi ket 2020	,						
kyGas - Gais	Jan	Feb	Mar	Apr	May	Jun	Jul	Aug	Sep	Oct	Nov	Dec	YTD Total
Gillespie Air Services @ Retail	6,355	8,732	7,920	6,333	10,472	11,518	10,534	11,550	10,236				
let total AvGas Market T82 Total Market, Same Month, Prior Yr	6,355 7,923	8,732 8,036	7,920 10,023	6,333 13,510	10,472 7,901	11,518 9,171	10,534 9,995	11,550 11,337	10.236 11.298	10.898	10,949	8,377	119,417
Percent Growth (Decline)	-20%	9%	-21%	-53%	33%	26%	5%	2%	-9%				
Cumulative YTD - This Year Last Year Percent Growth (Decline)	6,355 7,923 20%	15,086 15,959 -5%	23,007 25,981 -11%	29,340 39,491 -26%	39,812 47,392 -25%	51,330 56,563	61,864 66,558	73,414 77,895	83,650 89,193	100,091	111,040	119,417	
% Total by Month	21.7%	27.6%	32,5%	44.9%	40.9%	29.2%	32.2%	25.9%	28.5%	#DIV/0!	#DIVIO!	WDIV/01	
et A - Gals													
Silespie Air Services @ Retail	22,989	22,910	16,458	7,777	15,102	27,991	22,191	33,107	25,683				
let Total Jet A Market T82 Total Market, Same Month, Prior Yr Percent Growth (Decline)	22,969 15,890 45%	22,910 18,391 25%	16,456 24,888 -34%	7,777 21,119 -63%	15,102 17,755 -15%	27,991 22,229 26%	22,191 24,246 -8%	33,107 38,339 -14%	25,683 33,338 -23%	32,507	22,514	27,821	299,038
Cumulative YTD - This Year Last Year Percent Growth (Decline)	22,969 15,890 45%	45,880 34,281 34%	62,335 59,169 5%	70,112 80,288 -13%	85,214 98,043 -13%	113,205 120,272	135,396 144,518 -6%	168,504 182,857	194,187 216,195 -10%	248,702	271,217	299,038	
% Tot by Month	78.3%	72.4%	67.5%	55.1%	59.1%	70.8%	67.8%	74.1%	71.5%	#DIV/01	#DIV/01	#DIV/01	
otal Fuels													
otal Fuels Market T82 - Gals Total Market, Same Month, Prior Yr Percent Growth (Decline)	29.324 23,813 23%	31,642 26,427 20%	24,376 34,911 -30%	14,110 34,629 -59%	25,573 25,656 0%	39,509 31,400 26%	32,725 34,241 -4%	44,657 49,676 -10%	35,919 44,636 -20%	43,406	33,464	36,199	418,455
Cumulative YTD - This Year Last Year Percent Growth (Decline)	29,324 23,813 23%	60,966 50,239 21%	85,342 85,150 0%	99,453 119,779 -17%	125,026 145,435 -14%	164,535 176,835 -7%	197,260 211,076 -7%	241,917 260,752 -7%	277,836 305,387 -9%	348,793	382,257	418,455	
Market Change by Quarter													
darket by Quarter Percent change 2019 to 2020			1st			2nd -14%			3rd -12%			4th	YTD Totals
rear 2020 Total Fuels by Quarter rear 2019 Total Fuels by Quarter			85,342 85,150			79,193 91,685			113,301 128,552			113,068	277,836 418,455

		October	Sales Tax	Report			
City o	of Fredericksbur	9					
	2020	2019		2018	7	017	2016
JAN	514,515	505,293		496,771	436	830	422,134
FEB	655,881	627,467		560,001		375	559.24
MAR	408,105	421,189		385,725	432		364,574
APR	435,883	408.824		440,535	367		358,354
MAY	491,535	574,201		558,505	520		515,856
JUN	372,837	509,173		485,166	445		414,373
JUL	520,025	495,559		500,310	441		419,80
AUG	609,900	553,660		523,400	480		457,926
SEP	526,817	534,729		479,047	428		416,583
OCT	498,584	475,679		457,183	401		386,175
NOV	400,004	506,459		494,666	459		464,350
DEC		540,085		457,382	440		426,41
Total	5,034,082	6,152,318		5,838,691	5,393	022	5,205,787
			Sep 20	Sep 19	Change YTD 2	20 YTD 2019	Change
	Fredericksburg		498,584			082 5,105,774	
	Gillespie County		233,570			813 2,331,525	
	Combined		732,154			895 7,437,299	
Gilles	spie County						
	2020	2019		2018	2	017	2016
JAN	239,182	233,420		215,934	189	950	175,729
FEB	306,965	272,365		255,748	242	586	252,663
MAR	215,571	197,108		178,641	186	372	151,775
APR	208,535	197,753		200,423	170	913	162,424
MAY	241,779	259,601		240,584	233	000	237,360
JUN	271,461	240,271		229,840	204	548	189,228
JUL	257,144	240,222		223,282	195		181,451
AUG	278,461	243,223		238,380	212	609	210,941
SEP	237,145	235,060		218,784	184		181,154
OCT	233,570	212,502		196,721	173		164,353
NOV		482,010		223,264	209		201,635
DEC		262,289		212,117	205,		190,816
Total	2,489,813	3,075,824		2,633,718	2,408	777	2,299,529